

Level 3 Certificate MATHEMATICAL STUDIES

Paper 1

Date Morning Time allowed: 1 hour 30 minutes

Materials

For this paper you must have:

- a clean copy of the Preliminary Material (enclosed)
- a scientific calculator or a graphics calculator
- · a copy of the formulae sheet
- a ruler.

Instructions

- Use black ink or black ball-point pen. Pencil should only be used for drawing.
- Fill in the boxes at the bottom of this page.
- Answer all questions.
- You must answer each question in the space provided for that question. If you require extra space, use an AQA supplementary answer book; do **not** use the space provided for a different question. You do not necessarily need to use all the space provided.
- Do not write outside the box around each page.
- Show all necessary working; otherwise marks for method may be lost.
- Do all rough work in this book. Cross through any work that you do not want to be marked.
- The **final** answer to questions should be given to an appropriate degree of accuracy.
- You may not refer to the copy of the Preliminary Material that was available prior to this examination. A clean
 copy is enclosed for your use.

Information

- The marks for questions are shown in brackets. The maximum mark for this paper is 60.
- The paper reference for this paper is 1350/1.

Please write clearly, in block capitals, to allow character computer recognition.											
Centre number			Ca	ndidat	te numb	er					
Surname											
Forename(s)											
Candidate sign	ature										

Answer **all** questions in the spaces provided.


1 The table shows the numbers of staff working in each area of a department store.

Sales	Administration	Management
130	58	9

		The owner wants to find out the opinions of the staff about the store. He chooses two staff from each area to ask.	
1	(a)	Give two reasons why this is not a good sample of staff to take.	[2 marks]
1	(b)	Give a full description of a better sampling method the owner could use.	[4 marks]

2	(a)	Related to interest rates, what do the letters AER stand for? Circle your answer.							
		·	[1 mark]						
		Average Equity Rate	Annual Evaluation Rate						
		Annual Equivalent Rate	Average Endowment Rate						
2	(b)	Sam invests £1000 in a savings account.							
		The compound interest rate is fixed at 4% e	ach year.						
		How many years will it take for the value of	his investment to exceed £2000? [3 marks]						
		Turn over for the r	next question						

Use Taxation 2013-2014 on pages 2 and 3 of the Preliminary Material. During the year 2013-14, Salma was employed on an annual salary of £21 588 She had a personal tax-free allowance of £9440 She paid National Insurance at the non-contracted out rate. Salma started saving when she received her pay at the end of April 2013. To the nearest £10, she saved $\frac{1}{8}$ of her monthly take-home pay each month.
Had she saved enough money to pay for a £1300 holiday by the end of November 2013?
You must show your working.
[8 marks]



4

- The World Health Organisation (WHO) collects data about life expectancy.
- The WHO estimates the average life expectancy at birth for a person born in a particular country.
- 4 (a) The data below are for 193 countries.

Life expectancy at birth (<i>l</i> years)	Number of countries	
45 ≤ <i>l</i> < 50	12	
50 ≤ <i>l</i> < 60	24	
60 ≤ <i>l</i> < 70	44	
70 ≤ <i>l</i> < 75	53	
75 ≤ <i>l</i> < 80	32	
80 ≤ <i>l</i> < 85	28	

The life expectancy at birth for a person in the UK is 77 years.


A newspaper headline said:

UK in top 40 countries for life expectancy

Use the given data to comment on the newspaper's headli	ine.
---	------

You may use the grid on the next page if you wish.

		[4 marks]



Question 4 continues on the next page

For the whole world, the WHO gives the mean life expectancy at birth as 68.5 years. The table below shows the life expectancy at birth sorted by world region and gender.

	Life expectancy at birth			
Region	Female	Male		
Africa	61.0	57.9		
Americas	77.7	71.9		
Eastern Mediterranean	72.1	68.3		
Europe	80.1	74.0		
South-East Asia	72.2	68.2		
Western Pacific	75.8	71.1		

Compare the mean life expectancy given by WHO with the data in the table.	
Consider whether region or gender has a greater effect on life expectancy.	[4 marks]

4	(c)	Estimate how far a person is likely to walk in their lifetime.	
		Show details of your assumptions and calculations.	
		[6	marks]
		Answer	
		Turn over for the next question	

5

5

(a) Write a formula for cell C4

- When Carly started work she had a student loan of £12000
- She started work on January 1st 2014 with an annual salary of £17 000
- She has to make repayments to the Student Loan Company.
- Each year she has to repay 9% of everything she earns in excess of £16 365
- To model her annual repayments, Carly assumed that her salary would increase by £1500 each year.
- She set up a simple spreadsheet as shown below.

	Α	В	С	D	E
1	End of year	Salary (£)	Repayment (£)		
2	2014	17 000	57.15		
3	2015	18 500	192.15		
4	2016	20 000	327.15		
5					
6					
7					
8					

Į;		

5	(b)	Simple interest at 2% is added to Carly's outstanding loan at the start of every year.					
		So, after the first year, the outstanding debt is:					
		£12 000 + interest of £240 – repayment of £57.15					
		Work out when Carly would first owe less than her original student loan of £12 000					
		[5 marks]					
		Turn over for the next question					
	rum over for the next question						

6 The world's biggest half-marathon, the Great North Run (GNR), is held annually.

The first race took place in 1981

The table below shows the times taken to complete the 2010 race by the 120 members of the 'all GNR' club. These are the runners who have taken part every year since the race began.

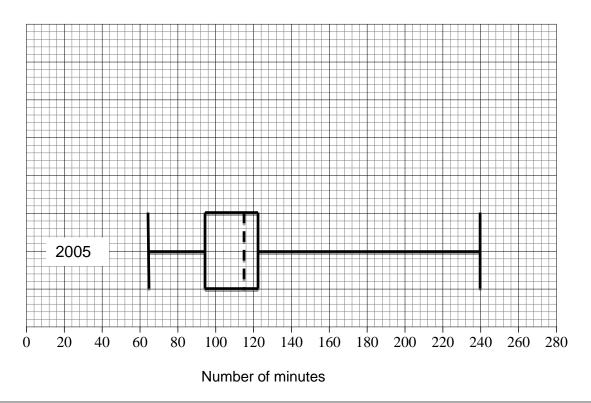
The fastest runner had a time of 89 minutes.

The slowest runner had a time of 268 minutes.


Length of time, t minutes	Number of runners
0 ≤ <i>t</i> < 80	0
80 ≤ <i>t</i> < 100	9
100 ≤ <i>t</i> < 120	35
120 ≤ <i>t</i> < 140	30
140 ≤ <i>t</i> < 160	18
160 ≤ <i>t</i> < 180	10
180 ≤ <i>t</i> < 200	8
200 ≤ <i>t</i> < 280	10
280 ≤ t	0


The times of the 'all-GNR' club runners were also recorded in 2005

The data for 2005 is shown as a box and whisker diagram below.



You may use the grid on the r	next page ii you wish.	
		[10 n





7	(a)	Each year the European Union asks each member country to provide data for the volume
		of landfill waste per person.

What type of data is collected by the European Union?

Tick **all** boxes that apply.

[2 marks]

continuous	discrete	primary	secondary		

7 (b) You may use **Waste** on pages 4 and 5 of the Preliminary Material.

In recent years people have been encouraged to recycle where possible.

However, if waste cannot be recycled it is put into a landfill site.

- A new landfill site is to be built for a small town.
- The site will have a hole in the ground and the town's waste will be put into the hole.
- The site needs to be used for a minimum of 15 years.



Show details of your a	ssumptions and calculations.	[9 ၊
Answer		

