

А

Surname **Other Names Centre Number Candidate Number Candidate Signature** GCSE BIOLOGY **Foundation Tier Paper 1F** 8461/1F **Tuesday 15 May 2018** Afternoon

Time allowed: 1 hour 45 minutes

At the top of the page, write your surname and other names, your centre number, your candidate number and add your signature.



For this paper you must have:

- a ruler
- a scientific calculator.

INSTRUCTIONS

- Use black ink or black ball-point pen.
- Answer ALL questions in the spaces provided.
- Do all rough work in this book. Cross through any work you do not want to be marked.
- In all calculations, show clearly how you work out your answer.



INFORMATION

- There are 100 marks available on this paper.
- The marks for questions are shown in brackets.
- You are expected to use a calculator where appropriate.
- You are reminded of the need for good English and clear presentation in your answers.

DO NOT TURN OVER UNTIL TOLD TO DO SO



0 1 This question is about the cell cycle.

01.1 Chromosomes are copied during the cell cycle.


Where are chromosomes found? [1 mark]

Tick ONE box.





Nucleus



Ribosomes

Vacuole

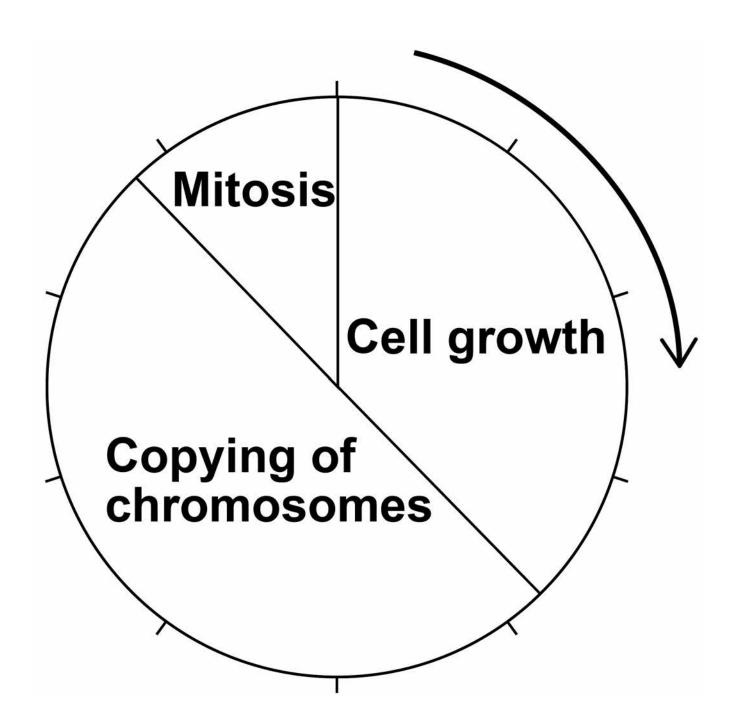


01.2 What is the name of a section of a chromosome that controls a characteristic? [1 mark]



FIGURE 1 shows information about the cell cycle.

FIGURE 1





01.3 Which stage of the cell cycle in FIGURE 1 takes the most time? [1 mark]

Tick ONE box.

Cell growth








01.4 During mitosis cells need extra energy.

Which cell structures provide most of this energy? [1 mark]

Tick ONE box.





Cytoplasm



Ribosomes



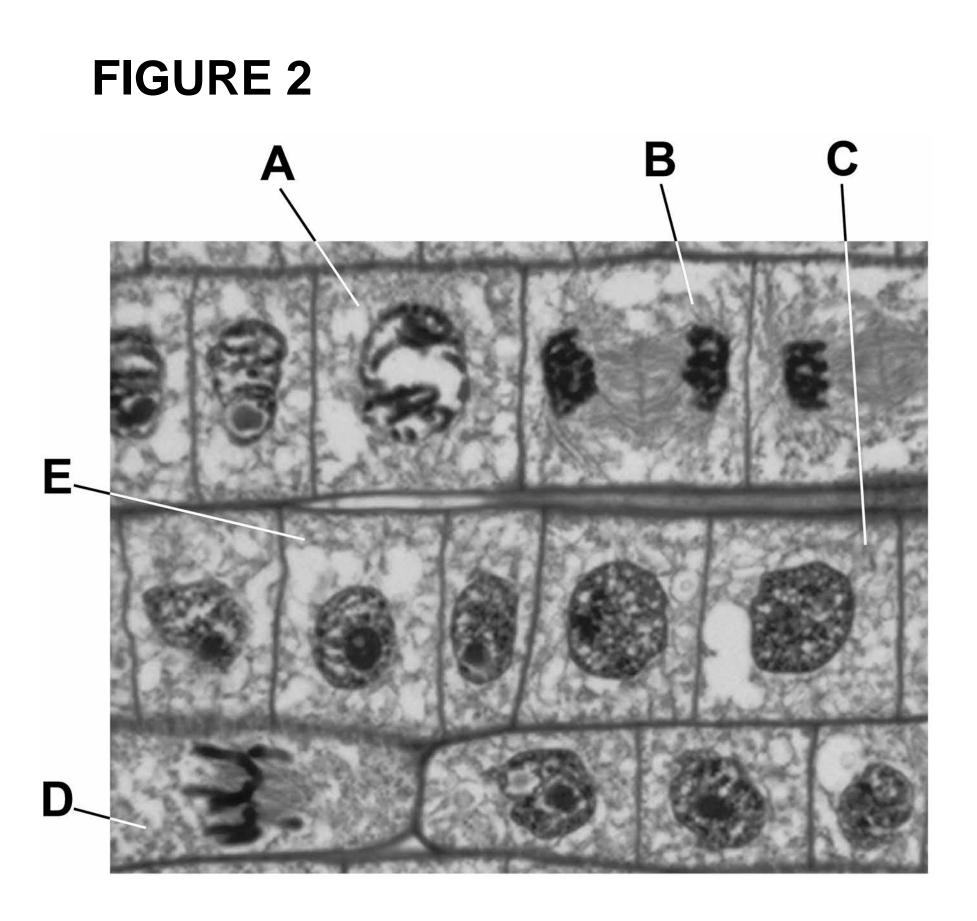
0 1.5 The cell cycle in FIGURE 1 on page 6 takes two hours in total.

The cell growth stage takes 45 minutes.

Calculate the time taken for mitosis. [2 marks]



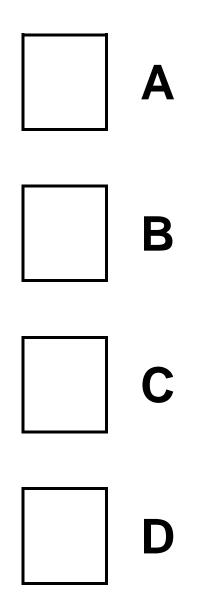
FIGURE 2 shows some cells in different stages of the cell cycle.





01.6 Which cell is NOT dividing by mitosis? [1 mark]

Tick ONE box.



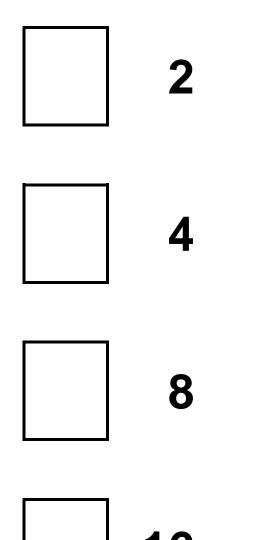


01.7 Cell E in FIGURE 2, on page 10, contains 8 chromosomes.

Cell E divides by mitosis.

How many chromosomes will each new cell contain? [1 mark]

Tick ONE box.

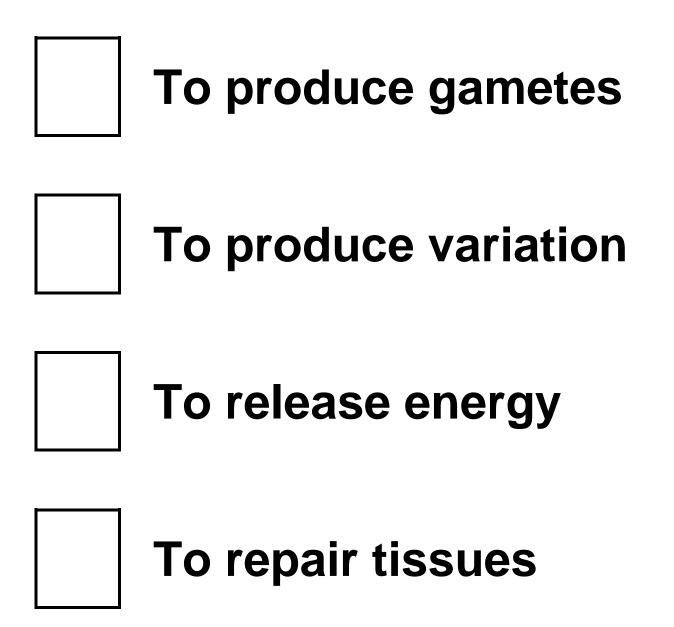






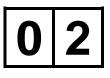
01.8 Why is mitosis important in living organisms? [1 mark]

Tick ONE box.









Plants are made up of cells, tissues and organs.

02.1 Draw ONE line from each level of organisation to the correct plant part. [2 marks]

LEVEL OF ORGANISATION

PLANT PART

Leaf

Organ

Root hair

Spongy mesophyll

Tissue

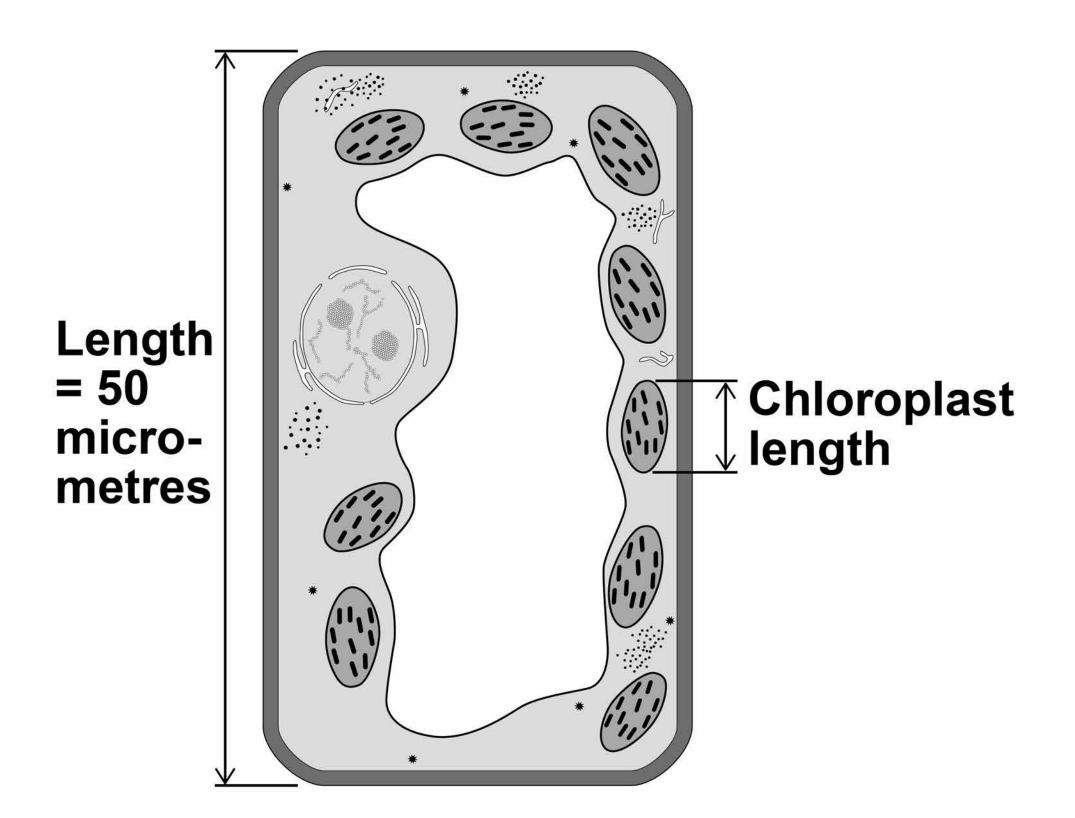
Vacuole

Xylem cell



FIGURE 3 shows a plant cell drawn to scale.

FIGURE 3







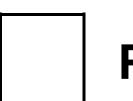
02.2 Where in a plant would the cell in FIGURE 3, on page 15, be found? [1 mark]

Tick ONE box.





Palisade mesophyll



Phloem





02.3 Calculate the length of the chloroplast labelled in FIGURE 3, on page 15. [2 marks]

Length = _____micrometres

02.4 Cells in plant roots do NOT photosynthesise.

Give ONE reason why. [1 mark]






02.5 As a plant grows, new root hair cells are formed from unspecialised cells.

> How does an unspecialised cell become a new root hair cell? [1 mark]

Tick ONE box.

Differentiation



Metabolism



Transpiration

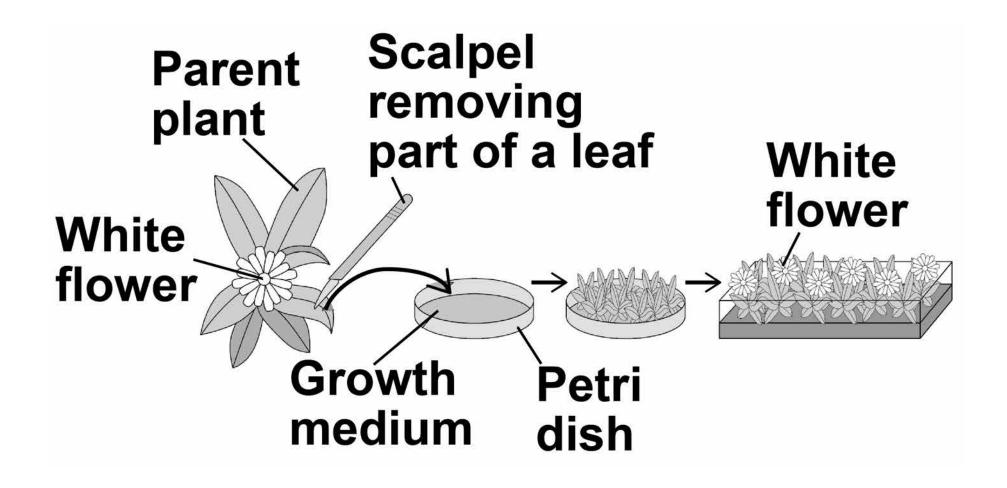




Scientists can clone plants using tissue culture.

FIGURE 4 shows the process of tissue culture.

FIGURE 4

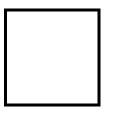





02.6 Why might scientists want to clone plants? [1 mark]

Tick ONE box.


To create new species of plants.



To introduce variation into plants.



To protect endangered plants from extinction.




To reduce disease resistance in plants.



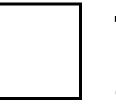
02.7 What is the advantage of cloning plants using tissue culture? [1 mark]

Tick ONE box.

No special equipment is needed.



Plants can be produced quickly.



The flowers are all different colours.







02.8 The growth medium in FIGURE 4, on page 19, helps the plants to grow.

> Name ONE substance in the growth medium. [1 mark]


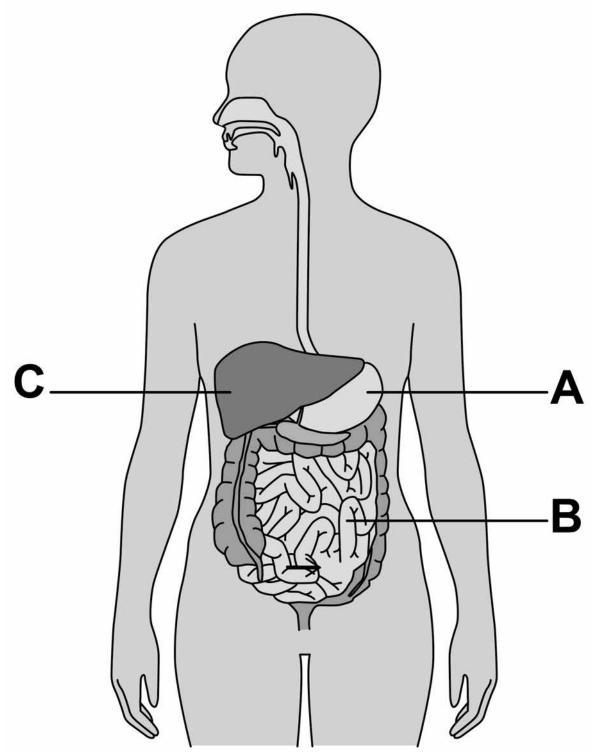






FIGURE 5 shows the human digestive system.

FIGURE 5



03.1 Label organs A, B and C. [3 marks]



Α

B

С

03.2 Complete the sentences.

Choose the answers from the list. [3 marks]

catalyse

denatured

digest

energise

excreted

ingested

insoluble

soluble



Digestion is the process of breaking down large food molecules into smaller molecules that are

If the temperature of an enzyme gets too high, the enzyme is



03.3 Protease is an enzyme.


Protease breaks down protein.

What is protein broken down into? [1 mark]

Tick ONE box.



Amino acids



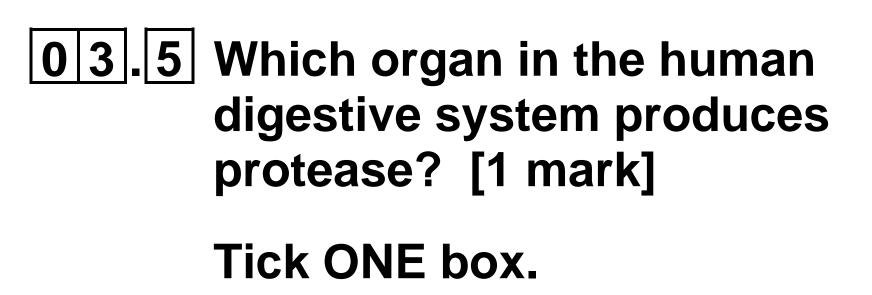
Fatty acids







03.4 Why is protein needed by the body? [1 mark]





Gall bladder











03.6 Describe how you would test a sample of food to show it contains protein.

> Give the reason for any safety precautions you would take. [4 marks]



03.**7** Complete the sentence.

Choose the answer from the list. [1 mark]

fat

fibre

minerals

vitamins

Obesity can be caused by a diet high in



03.8 Complete the sentence.

Choose the answer from the list. [1 mark]

skin cancer

type 1 diabetes

type 2 diabetes

Obesity is a risk factor for

15



This question is about the circulatory system.

04.1 Draw ONE line from each blood component to its function. [3 marks]



BLOOD COMPONENT

Platelet

Red blood cell

White blood cell

FUNCTION

Destroys microorganisms

Helps the blood to clot

Transports glucose around the body

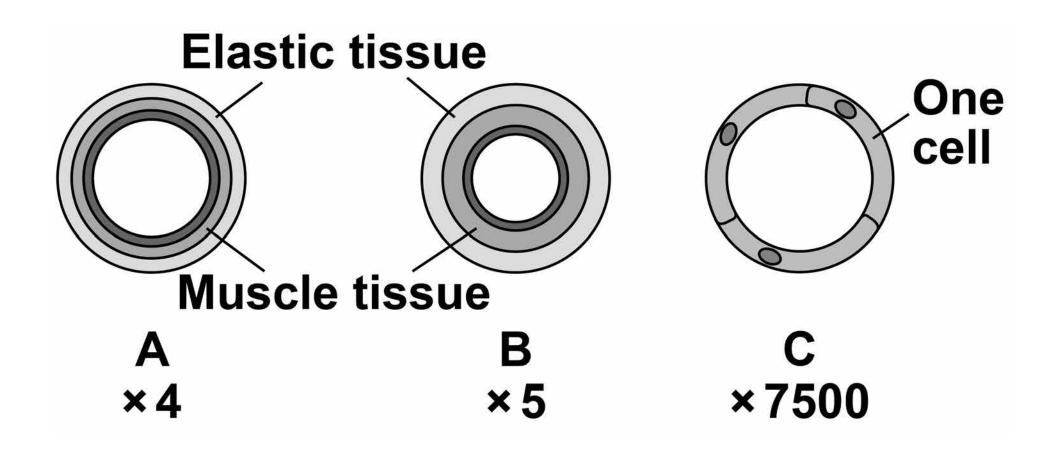
Transports oxygen around the body

Transports urea



0 4 2 FIGURE 6 shows cross sections of the three main types of blood vessel found in the human body. Each blood vessel is drawn to the scale shown.

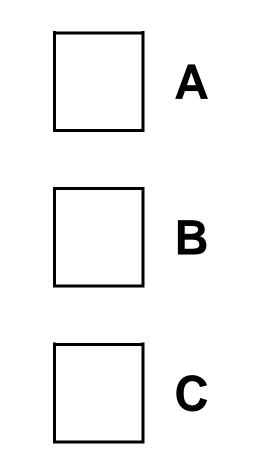
FIGURE 6





Which blood vessel has the smallest diameter? [1 mark]

Tick ONE box.



0 4 3 Which blood vessel in FIGURE 6 is an artery?

> Give ONE reason for your answer. [2 marks]

Blood vessel:



Reason:



TABLE 1 gives information about the blood flow in two people.

TABLE 1

Person	Blood flow through the coronary arteries in cm ³ /minute
A - does NOT have coronary heart disease	250
B - has coronary heart disease	155

04.4 Calculate the difference in blood flow between person A and person B. [1 mark]

Difference =

cm³/minute



04.5 Suggest why blood flow through the coronary arteries is lower in people with coronary heart disease. [1 mark]



BLANK PAGE



04.6 Calculate the volume of blood flowing through the coronary arteries of person A in 1 hour.

Give your answer in dm³. [2 marks]

Volume of blood in 1 hour =

dm³



Coronary heart disease can be treated by:

- inserting a stent
- using a Coronary Artery Bypass Graft (CABG).
- TABLE 2 gives information about each method.

TABLE 2

-	STENT	CABG
PROCEDURE	The patient is awake during the procedure. A small cut is made in the skin.	The patient is awake during procedure. The chest is



cut open.

is not g the

ယ တ

A wire mesh is inserted into the coronary artery a blood vessel in the arm or leg.	via leg is remove

[Turn over]

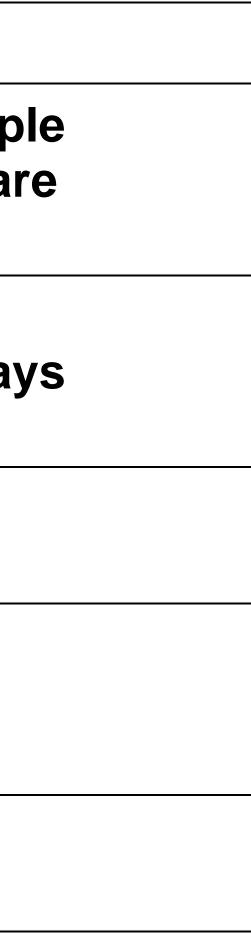


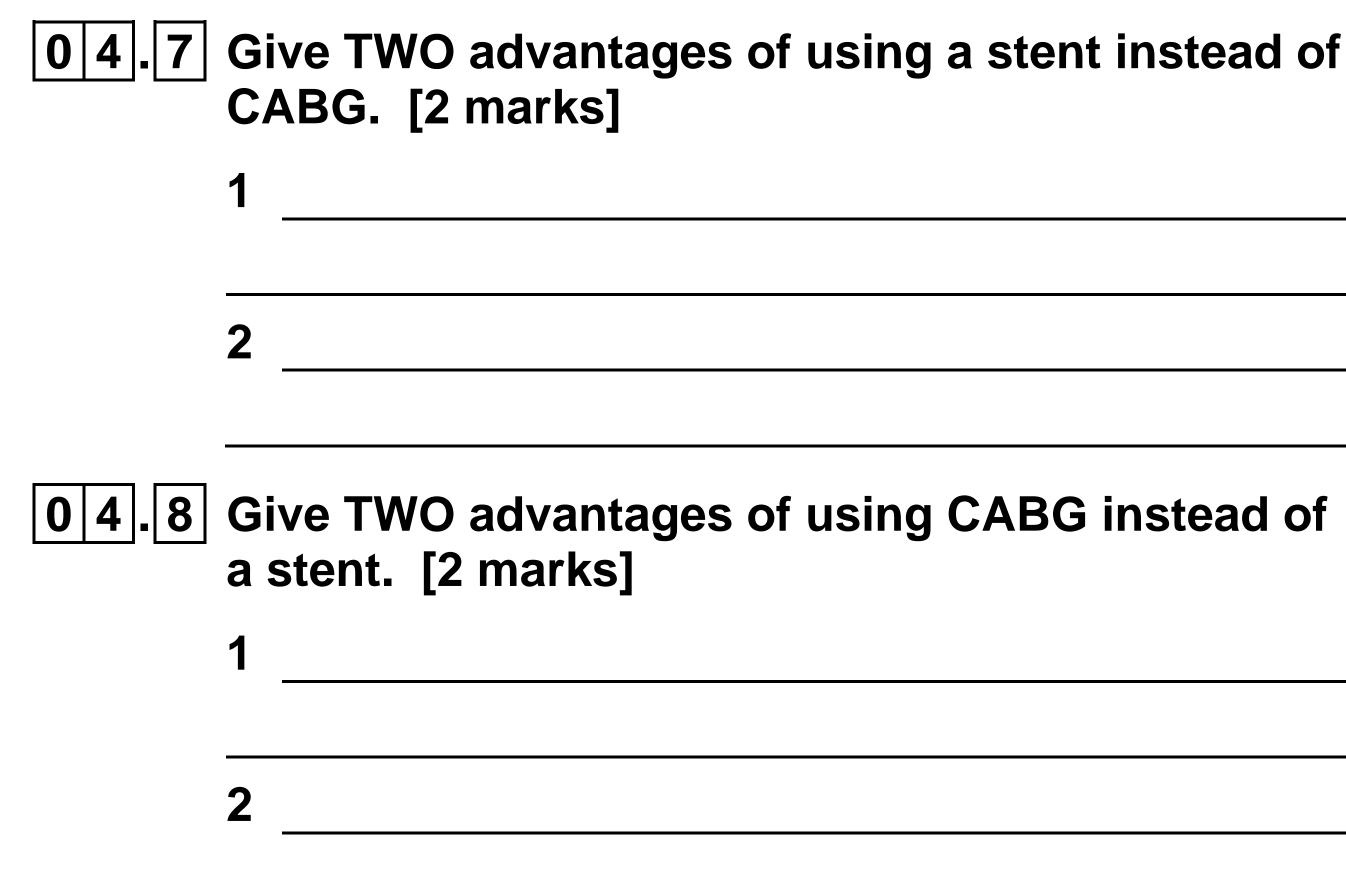
blood the arm or ed. It is te a new blood to blockage in artery.

39

	STENT	CABG
When procedure is recommended	When only one blockage is present	When multip blockages an present
Time spent in hospital after procedure	2-3 hours	at least 7 day
Recovery time after procedure	7 days	12 weeks
Risk of heart attack during procedure	1%	2%
Chance of failure within one year	40%	5%









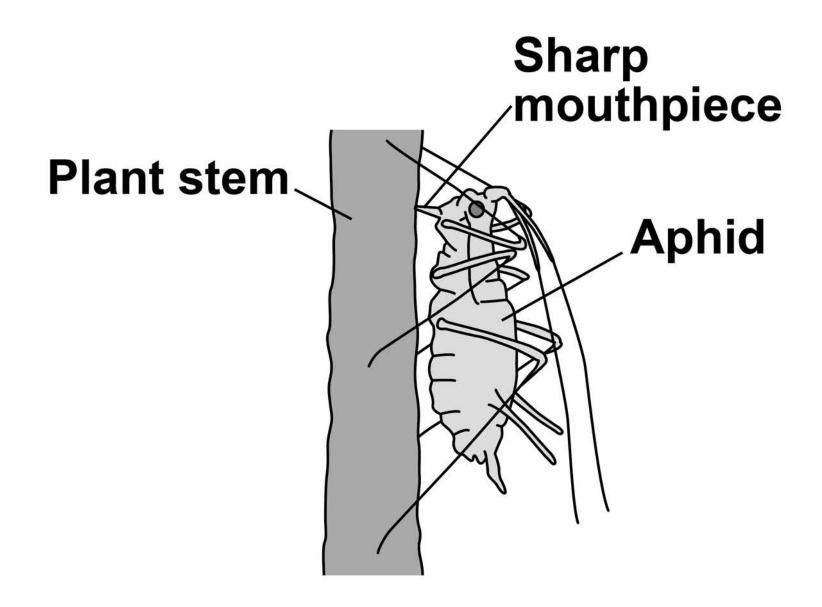




Aphids are small insects that carry pathogens.

FIGURE 7 shows an aphid feeding from a plant stem.

FIGURE 7





0 5.1 An aphid feeds by inserting its sharp mouthpiece into the stem of a plant.

After feeding, the mouthpiece of an aphid contains a high concentration of dissolved sugars.

Which part of the plant was the aphid feeding from? [1 mark]

Tick ONE box.



Palisade layer







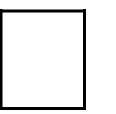




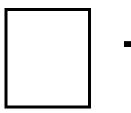
0 5 2 What is the process that transports dissolved sugars around a plant? [1 mark]

Tick ONE box.





Respiration



Translocation





05.3 Plants infected with aphids have stunted growth.

Explain ONE way the removal of dissolved sugars from the stem of the plant causes stunted growth. [2 marks]



0	5		4	
---	---	--	---	--

Most aphids do not have wings when they hatch. After several generations, some aphids hatch which have wings and can fly.

Explain the advantage to the aphid of being able to fly. [2 marks]



0 5.5 The leaves of some plants release oils onto their surface.

Suggest how the production of oil on the surface of a leaf may protect the plant from aphids. [1 mark]




BLANK PAGE



49

FIGURE 8 shows part of a rose plant.

FIGURE 8

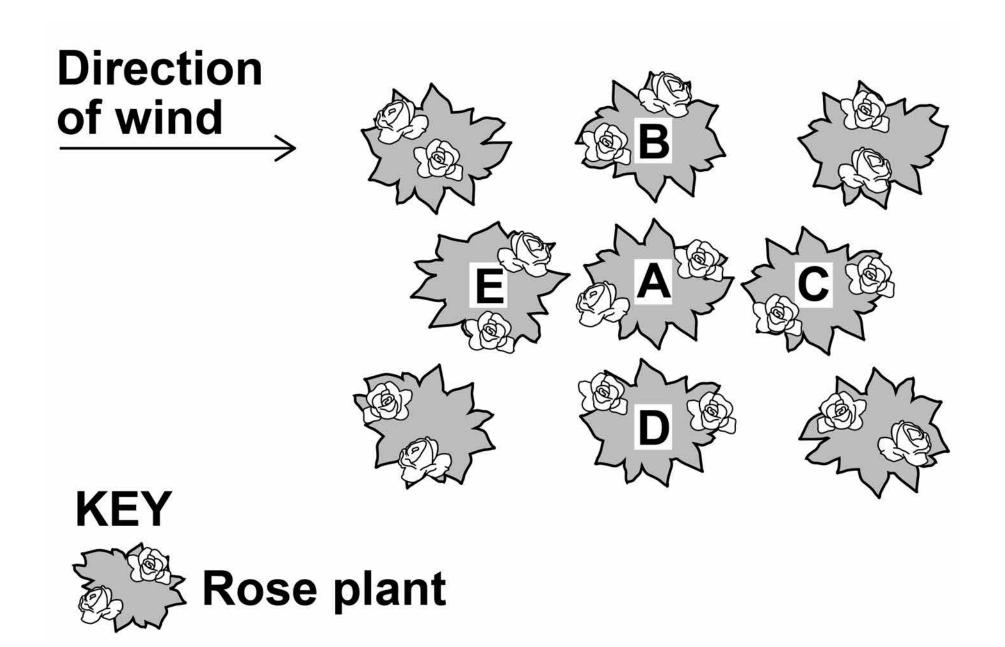


05.6 Give ONE adaptation shown in FIGURE 8 that helps the rose plant defend itself. [1 mark]



FIGURE 9 shows a plan of a garden containing rose plants.

FIGURE 9





0 5 7 Plant A has the fungal disease rose black spot.

Which plant in FIGURE 9 is the fungus likely to spread to first?

Give a reason for your answer. [2 marks]

Plant

Reason



0 5 8 Suggest ONE way the gardener could reduce the spread of rose black spot to the other plants in the garden. [1 mark]





Earthworms are small animals that live in soil. Earthworms have no specialised gas exchange system and absorb oxygen through their skin.

0 6.1 What is the name of the process in which oxygen enters the skin cells? [1 mark]

Tick ONE box.







Respiration



TABLE 3 shows information about four skin cells of an earthworm.

TABLE 3

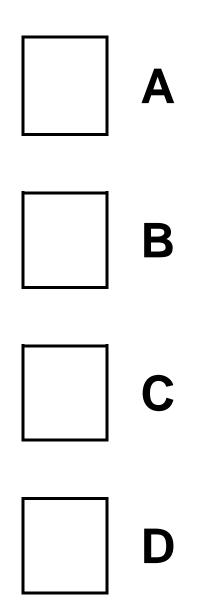
Cell	Percentage of oxygen	
	Outside cell	Inside cell
Α	9	8
B	12	8
С	12	10
D	8	12





06.2 Which cell has the smallest difference in percentage of oxygen between the outside and the inside of the cell? [1 mark]

Tick ONE box.





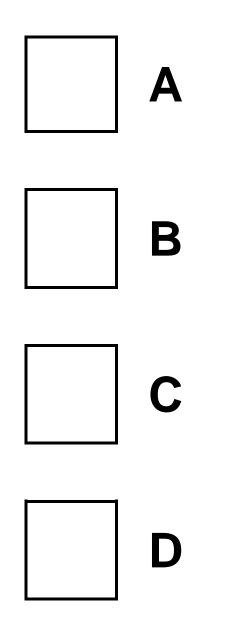
BLANK PAGE





06.3 Which cell will oxygen move INTO the fastest? [1 mark]

Tick ONE box.





06.4 Earthworms have a large surface area to volume ratio.

Suggest why a large surface area to volume ratio is an advantage to an earthworm. [1 mark]



Many plants contain fats or oils.

Which type of enzyme would digest fats? [1 mark]



06.6 Earthworms move through the soil.

This movement brings air into the soil.

Dead plants decay faster in soil containing earthworms compared with soil containing NO earthworms.

Explain why. [3 marks]





0 6 7 When earthworms reproduce, a sperm cell from one earthworm fuses with an egg cell from a different earthworm.

> Name the process when an egg cell and a sperm cell fuse. [1 mark]



06.8 Some types of worm reproduce by a process called fragmentation.

In fragmentation, the worm separates into two or more parts. Each part grows into a new worm.

What type of reproduction is fragmentation? [1 mark]

[Turn over]

10





Eating food containing Salmonella bacteria can cause illness.

07.1 Two symptoms of infection by Salmonella are vomiting and diarrhoea.

What causes these symptoms? [1 mark]



0 7 2 Give TWO ways a person with a mild infection of Salmonella can help prevent the spread of the bacteria to other people. [2 marks]

1

2



07.3 In very serious infections of Salmonella, a doctor can prescribe drugs to kill the bacteria.

What type of drug can the doctor prescribe to kill the bacteria? [1 mark]



07.4 A person with AIDS may take longer than a healthy person to recover from a Salmonella infection.

Explain why. [2 marks]





0 7 . 5 Salmonella bacteria can be transmitted from chickens to humans. Chickens can be vaccinated to prevent the transmission of Salmonella bacteria to humans.

> **Suggest ONE other way farmers** could prevent the transmission of Salmonella from chickens to humans. [1 mark]



A restaurant owner employed a scientist to test the effectiveness of two kitchen cleaning liquids.

The scientist took samples from two work surfaces:

- before the surfaces had been cleaned with the cleaning liquids
- after the surfaces had been cleaned with the cleaning liquids.

The samples were then analysed for the number of bacteria they contained.

The results are shown in FIGURE 10 on page 69.





0 7.6 Which cleaning liquid is the more effective?

Give a reason for your answer. [1 mark]

Cleaning liquid

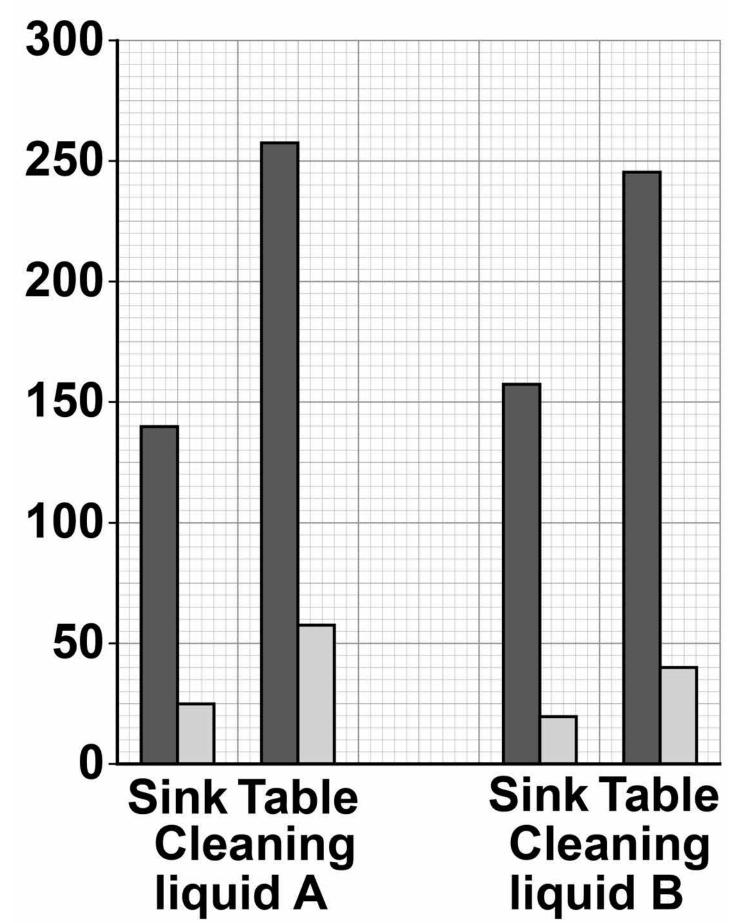
Reason



69

FIGURE 10

Number of bacteria × 10³



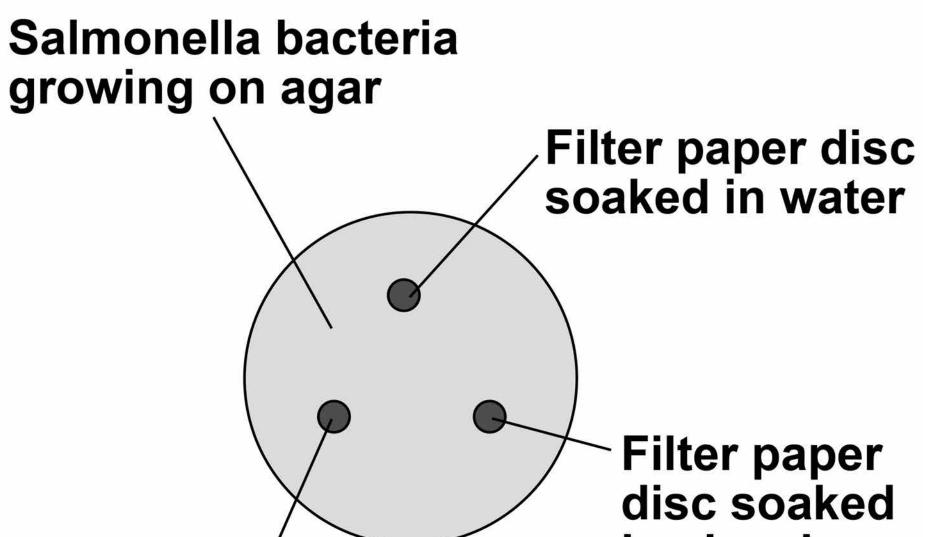
KEY ■ Before cleaning ■ After cleaning



The scientist investigated the effect of cleaning liquid A and cleaning liquid B on Salmonella bacteria grown in a laboratory.

FIGURE 11 shows the way the investigation was set up.

FIGURE 11



Filter paper disc soaked in cleaning liquid B

∖ Petri dish

in cleaning liquid A



The Petri dish was placed in an incubator at 25 °C for 48 hours.

After 48 hours, the scientist calculated the area around each paper disc where no bacteria were growing.

The results are shown in TABLE 4.

TABLE 4

Filter paper disc	Area around disc with no bacteria growing in cm ²
Water	0
Cleaning liquid A	11
Cleaning liquid B	13



BLANK PAGE





0 7 . 7 What measurement would the scientist need to take to calculate the area where no bacteria were growing? [1 mark]


0 7 8 Give ONE change to the investigation that would allow the scientist to check if the results are repeatable. [1 mark]



0 7 9 The scientist showed the results to the restaurant owner.

Both cleaning liquids cost the same per dm³.

Suggest ONE other factor the restaurant owner should consider when choosing which cleaning liquid to use. [1 mark]







Metabolism is the sum of all the chemical reactions in the cells of the body.

One metabolic reaction is the formation of lipids.

08.1 Give ONE other metabolic reaction in cells. [1 mark]



76

TABLE 5 shows the mean metabolic rate of humans of different ages.

TABLE 5

Age in years	Mean metabolic rate in kJ/m ² /hour	
	Males	Females
5	53	53
15	45	42
25	39	35
35	37	35
45	36	35






0 8 2 What TWO conclusions can be made from the data in TABLE 5? [2 marks]


Tick TWO boxes.




As age increases, mean metabolic rate of males and females increases.



Males have a higher metabolic rate than females after five years of age.



The mean metabolic rate of females decreases faster than males up to 25 years of age.



The mean metabolic rate of males and females decreases more quickly after

the age of 35.

There is no relationship between age and mean metabolic rate.





08.3 Calculate the percentage decrease in the mean metabolic rate of males between 5 years and 45 years of age.

Use the equation:

percentage decrease = decrease in metabolic rate original metabolic rate





$\frac{\text{ate}}{2} \times 100$



Percentage decrease =







Regular exercise can increase metabolic rate.

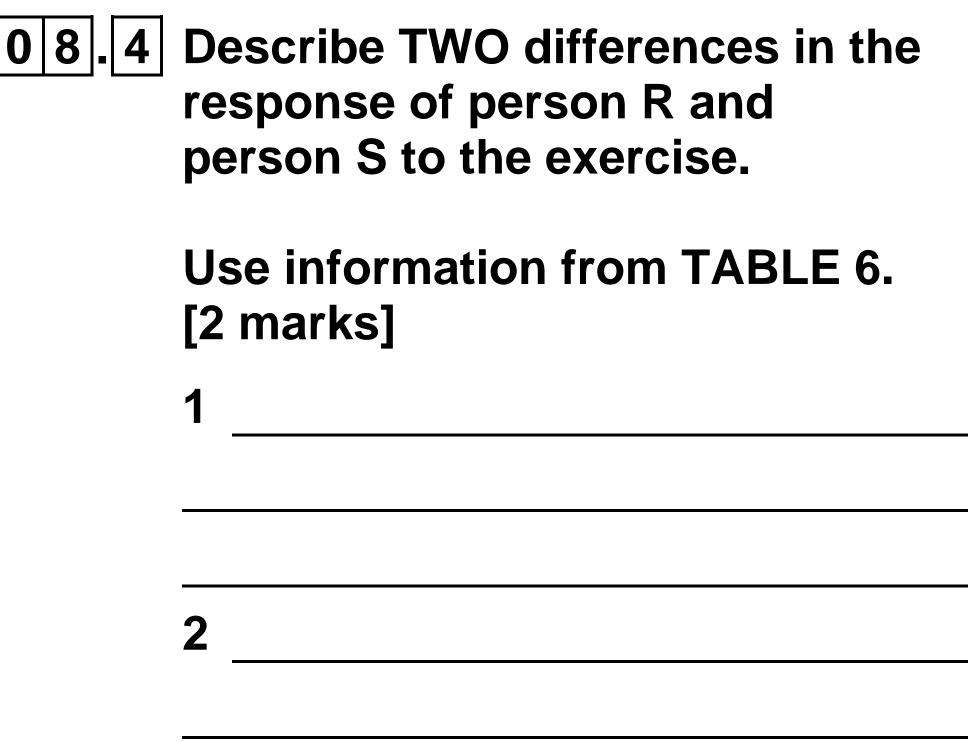
Two people did five minutes of gentle exercise from rest.

TABLE 6 shows the effect of the exercise on their heart rates.

TABLE 6

TIME IN MINUTES	Heart rate in beats per minute	
	PERSON R	PERSON S
0 (at rest)	60	78
1	76	100
2	85	110
3	91	119
4	99	129
5	99	132





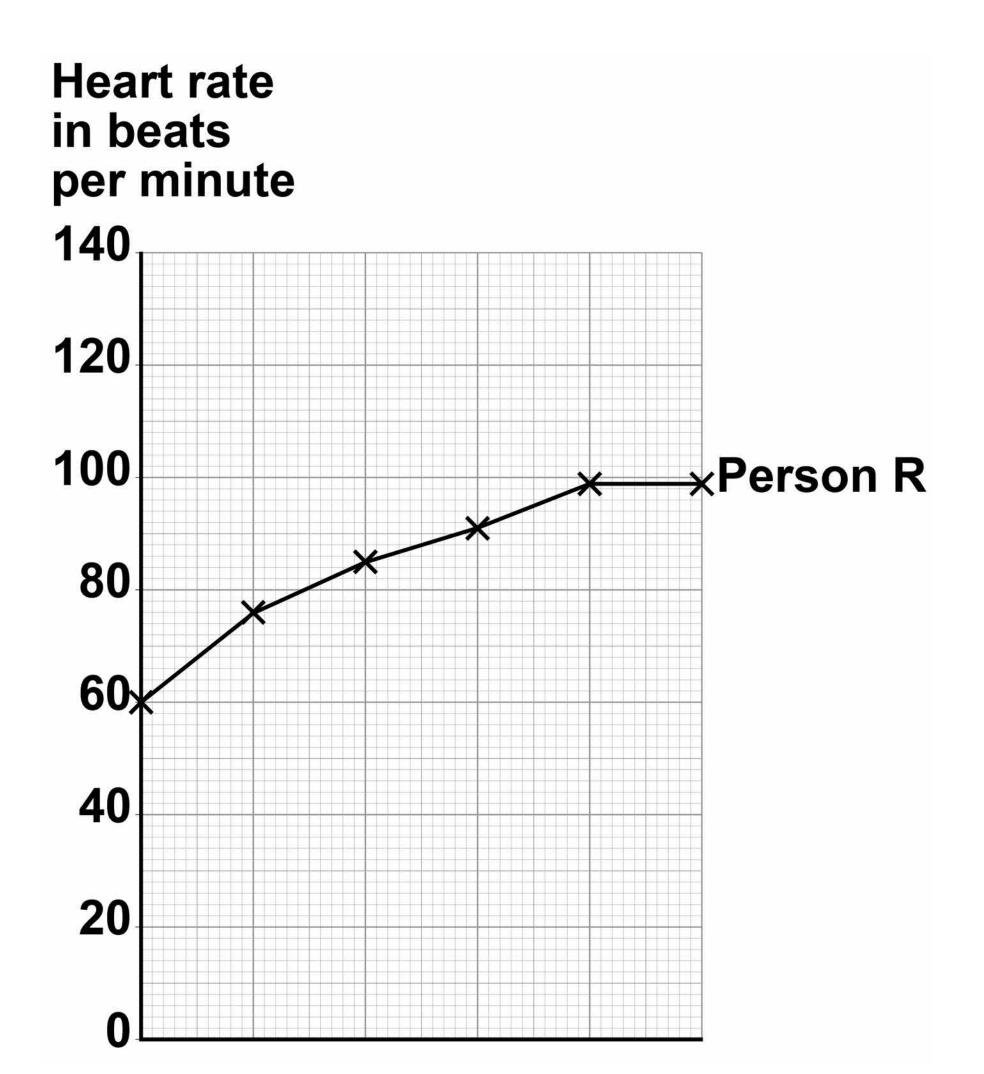




- 0 8 . 5 Complete the line graph in FIGURE 12, on the opposite page, for person S. You should:
 - add the scale to the x axis
 - label the x axis.
 - [4 marks]



FIGURE 12





BLANK PAGE





0|8|.|6| After five minutes of exercise, the heart rate of person S was 132 beats per minute. When person S rested, his heart rate decreased steadily at a rate of 12 beats every minute.

> Calculate how much time it would take the heart rate of person S to return to its resting rate. [2 marks]

minutes






0 8 7 A student made the following hypothesis about the heart rate of smokers and non-smokers during exercise.


> "During exercise, the heart rate of smokers increases more than the heart rate of non-smokers."

Design an investigation that would allow you to test this hypothesis. [6 marks]









END OF QUESTIONS





There are no questions printed on this page



There are no questions printed on this page

For Examiner's Use		
Question	Mark	
1		
2		
3		
4		
5		
6		
7		
8		
TOTAL		

Copyright information

For confidentiality purposes, from the November 2015 examination series, acknowledgements of third party copyright material will be published in a separate booklet rather than including them on the examination paper or support materials. This booklet is published after each examination series and is available for free download from www.aqa.org.uk after the live examination series.

Permission to reproduce all copyright material has been applied for. In some cases, efforts to contact copyright-holders may have been unsuccessful and AQA will be happy to rectify any omissions of acknowledgements. If you have any queries please contact the Copyright Team, AQA, Stag Hill House, Guildford, GU2 7XJ.

Copyright © 2018 AQA and its licensors. All rights reserved.

IB/M/Jun18/NC/8461/1F/E5

