GCE Chemistry – Legacy Specification

Summer 2017

Summary of Exam Grade Boundaries and Outcomes

Raw Marks

The maximum raw mark for AS 1 and AS 2 is 100.

The maximum raw mark for AS 3 (Booklet A and B) is 90.

The maximum raw mark for A2 1 and A2 2 is 120.

The maximum raw mark for A2 3 is 70.

Uniform Marks

Each grade is set at the same percentage of the maximum uniform marks for all modules:

- Grade A 80%
- Grade B 70%
- Grade C 60%
- Grade D 50%
- Grade E 40%

The maximum uniform mark for AS 1 and AS 2 is 105.

The maximum uniform mark for AS 3 (Booklet A and B) is 90.

The maximum uniform mark for A2 1 and A2 2 is 120.

The maximum uniform mark for A2 3 is 60.



Summary of Exam Grade Boundaries and Outcomes

AS Chemistry (Resit cohort only)

Grade Boundaries for AS 1

AC11		
Grade	Raw Mark	UMS
MAX	100	105
Α	82	84
В	75	74
С	68	63
D	62	53
E	56	42

Grade Boundaries for AS 2

AC12		
Grade	Raw Mark	UMS
MAX	100	105
А	70	84
В	64	74
С	58	63
D	52	53
E	47	42

Grade Boundaries for AS 3 Practical

AC13		
Grade	Raw Mark	UMS
МАХ	90	90
Α	73	72
в	65	63
с	57	54
D	49	45
Е	41	36

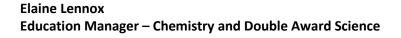


Summer 2017

Summary of Exam Grade Boundaries and Outcomes

<u>Overall Subject Outcomes for AS Chemistry – number and percentage of candidates obtaining each</u> grade and total entry shown

Oneda	No. of	O
Grade	Candidates	Cum %
Α	375	49.7
В	189	74.8
с	113	89.8
D	46	95.9
Е	20	98.5
U	11	100
Total	754	





Summary of Exam Grade Boundaries and Outcomes

Summer 2017

A2 Chemistry

Grade Boundaries for A2 1

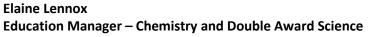
AC21		
Grade	Raw Mark	UMS
МАХ	120	120
A *	100	108
Α	95	96
В	83	84
С	72	72
D	61	60
Е	50	48

Grade Boundaries for A2 2

AC22		
Grade	Raw Mark	UMS
MAX	120	120
A *	88	108
Α	80	96
В	69	84
с	58	72
D	48	60
E	38	48

Grade Boundaries for A2 3 Practical

	AC23		
Grade	Raw Mark	UMS	
МАХ	70	60	
A *	62	54	
Α	58	48	
в	50	42	
С	42	36	
D	35	30	

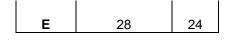




GCE Chemistry – Legacy Specification

Summer 2017

Summary of Exam Grade Boundaries and Outcomes



<u>Overall Subject Outcomes for A2 Chemistry – number and percentage of candidates obtaining</u> <u>each grade and total entry shown</u>

Grade	No. of Candidates	Cum %
A*	231	14.5
Α	485	45.0
В	445	73.0
с	247	88.5
D	105	95.1
Е	49	98.2
U	29	100
Total	1591	