

AS GCE GERMAN

F711 Speaking

ROLE-PLAY A



• This Candidate's Sheet is to be handed to the candidate 20 minutes in advance.

INFORMATION FOR CANDIDATES

- You should use the time available to study the instructions overleaf. You may make notes on this sheet, which you should take into the examination room with you.
 - When the test begins you will be asked:
 - (i) to carry out the task described overleaf
 - (ii) to discuss with the examiner the subtopic which you have prepared. The topic must refer to Germany or a German-speaking country.
- You may not use a dictionary.

- A. Role-play (5–6 minutes) [30 marks]
- B. Topic discussion (9–10 minutes) [30 marks]
- Candidates may bring into the examination a maximum of one side of A4 notes for the Topic discussion.

ROLE-PLAY A – CANDIDATE'S SHEET

Note to the candidate: You should begin by asking the two questions. The task can then be completed in the order you prefer. You should base your replies on the English text, but sometimes you will need to use your imagination and initiative to react to the examiner's questions and comments.

Die Situation

Sie wohnen am Stadtrand von Manchester. Ihr deutscher Austauschpartner/Ihre deutsche Austauschpartnerin besucht Sie zum ersten Mal.

Die Aufgabe

Der Austauschpartner/die Austauschpartnerin (der Prüfer/die Prüferin) möchte die Stadtmitte von Manchester besuchen. Er/sie bittet Sie um Vorschläge, wie man das machen kann.

Zuerst müssen Sie folgende Informationen herausfinden:

- 1 wann er/sie fahren möchte
- 2 wie lange er/sie da bleiben will

Mit Hilfe der Broschüre beschreiben Sie die Straßenbahn in Manchester. Sie müssen erklären:

- die Geschichte der Straßenbahn in Manchester
- warum man die Straßenbahn benutzen sollte
- die Haltestellen
- den Fahrplan
- die Fahrkarten
- die Webseite

- welche Transportmittel Sie normalerweise benutzen
- ob öffentliche Verkehrsmittel eine gute Idee sind

MANCHESTER TRAM



History

Opened by the Queen in 1992, the Manchester Tram (Metrolink) became a huge success in only a few weeks. Now it carries nearly 20 million passengers a year. That means millions of car journeys per year have disappeared!

Why take the tram?

- Stress-free: relax and enjoy the reliable, friendly service
- Fuel-free: you don't need to pay for petrol
- Traffic-free: no traffic jams
- Parking-free: no expensive car parks necessary

Stops

The city centre route has stops at major shopping areas. It's perfect for getting to work and to the main line railway stations.

Timetable

During peak hours, trams operate every six minutes.

Tickets

Daily tickets can be purchased from the ticket machines at each stop. You must buy a ticket before travelling.

www.metrolink.co.uk

Visit our website to locate your nearest tramstop, view timetables and find out about some of our fantastic discounts.



OCR is committed to seeking permission to reproduce all third-party content that it uses in its assessment materials. OCR has attempted to identify and contact all copyright holders whose work is used in this paper. To avoid the issue of disclosure of answer-related information to candidates, all copyright acknowledgements are reproduced in the OCR Copyright Acknowledgements Booklet. This is produced for each series of examinations and is freely available to download from our public website (www.ocr.org.uk) after the live examination series.

4

If OCR has unwittingly failed to correctly acknowledge or clear any third-party content in this assessment material, OCR will be happy to correct its mistake at the earliest possible opportunity.


For queries or further information please contact the Copyright Team, First Floor, 9 Hills Road, Cambridge CB2 1GE.



AS GCE GERMAN

F711 Speaking

ROLE-PLAY B



• This Candidate's Sheet is to be handed to the candidate 20 minutes in advance.

INFORMATION FOR CANDIDATES

- You should use the time available to study the instructions overleaf. You may make notes on this sheet, which you should take into the examination room with you.
 - When the test begins you will be asked:
 - (i) to carry out the task described overleaf
 - (ii) to discuss with the examiner the subtopic which you have prepared. The topic must refer to Germany or a German-speaking country.
- You may not use a dictionary.

- A. Role-play (5–6 minutes) [30 marks]
- B. Topic discussion (9–10 minutes) [30 marks]
- Candidates may bring into the examination a maximum of one side of A4 notes for the Topic discussion.

ROLE-PLAY B – CANDIDATE'S SHEET

Note to the candidate: You should begin by asking the two questions. The task can then be completed in the order you prefer. You should base your replies on the English text, but sometimes you will need to use your imagination and initiative to react to the examiner's questions and comments.

Die Situation

Sie arbeiten in der Touristen-Information in Stratford-upon-Avon.

Die Aufgabe

Sie sprechen mit einem deutschen Touristen/einer deutschen Touristin. Der Tourist/die Touristin (der Prüfer/die Prüferin) möchte Informationen über Stratford-upon-Avon.

Zuerst müssen Sie folgende Informationen herausfinden:

1 wie lange er/sie in Stratford-upon-Avon bleiben will

2 was er/sie sehen möchte

Sie schlagen Verschiedenes in der Stadt vor. Mit Hilfe des Prospekts erklären Sie:

- was Stratford-upon-Avon ist
- das Theater
- die Shakespeare-Häuser
- Shakespearience
- den Stadtrundgang

- was man zuerst machen sollte und warum
- ob es eine gute Idee ist, ins Theater zu gehen. Warum (nicht)?

STRATFORD-UPON-AVON



Discover the birthplace of William Shakespeare. Located in the beautiful Warwickshire countryside, it is popular with millions of visitors from all over the world.

THEATRE

See a Shakespeare play at the newly-renovated theatre. Eat dinner on the roof terrace overlooking the river.

THE SHAKESPEARE HOUSES

Visit the various buildings connected with William Shakespeare, many with attractive gardens, which are open all year.

See how Shakespeare lived, where he went to school and even the desk where he learnt to write.



SHAKESPEARIENCE

Using the very latest developments in technology, this virtual reality experience shows us the man behind the well-known face and provides interest and spectacular entertainment for all the family.

TOWN TRAIL

Discover lots of fascinating historical facts just by walking through the town. It has a long history: it was built as a new town in the twelfth century! With the town plan we provide it is very easy to find your way around.



OCR is committed to seeking permission to reproduce all third-party content that it uses in its assessment materials. OCR has attempted to identify and contact all copyright holders whose work is used in this paper. To avoid the issue of disclosure of answer-related information to candidates, all copyright acknowledgements are reproduced in the OCR Copyright Acknowledgements Booklet. This is produced for each series of examinations and is freely available to download from our public website (www.ocr.org.uk) after the live examination series.

4

If OCR has unwittingly failed to correctly acknowledge or clear any third-party content in this assessment material, OCR will be happy to correct its mistake at the earliest possible opportunity.


For queries or further information please contact the Copyright Team, First Floor, 9 Hills Road, Cambridge CB2 1GE.



AS GCE GERMAN

F711 Speaking

ROLE-PLAY C



• This Candidate's Sheet is to be handed to the candidate 20 minutes in advance.

INFORMATION FOR CANDIDATES

- You should use the time available to study the instructions overleaf. You may make notes on this sheet, which you should take into the examination room with you.
 - When the test begins you will be asked:
 - (i) to carry out the task described overleaf
 - (ii) to discuss with the examiner the subtopic which you have prepared. The topic must refer to Germany or a German-speaking country.
- You may not use a dictionary.

- A. Role-play (5–6 minutes) [30 marks]
- B. Topic discussion (9–10 minutes) [30 marks]
- Candidates may bring into the examination a maximum of one side of A4 notes for the Topic discussion.

ROLE-PLAY C – CANDIDATE'S SHEET

Note to the candidate: You should begin by asking the two questions. The task can then be completed in the order you prefer. You should base your replies on the English text, but sometimes you will need to use your imagination and initiative to react to the examiner's questions and comments.

Die Situation

Sie besuchen Ihren Briefpartner/Ihre Briefpartnerin in Deutschland. Sie haben eine Anzeige für einen möglichen Sommerjob mitgebracht.

Die Aufgabe

Der Briefpartner/die Briefpartnerin (der Prüfer/die Prüferin) zeigt großes Interesse und bittet Sie um Informationen. Mit Hilfe der Anzeige erklären Sie den Job im Studio Babelsberg.

Zuerst müssen Sie folgende Informationen herausfinden:

- 1 was für einen Sommerjob er/sie hat
- 2 ob so ein Job eine gute Idee ist

Sie erzählen ihm/ihr von Ihrer Idee, im Sommer im Studio Babelsberg zu arbeiten. Sie müssen erklären:

- die Geschichte vom Studio Babelsberg
- die Tourführer
- den Job
- Ausbildung und Bezahlung
- Unterkunft
- wie man sich bewirbt

- ob dies ein guter Sommerjob für Sie wäre
- die Vorteile von einem Job in Deutschland

STUDIO BABELSBERG



HISTORY

Located near Berlin and founded in 1911, it's the oldest film studio in the world. Hundreds of famous films, including *Metropolis* and *Der blaue Engel* were made there. Nowadays, the Studio is still used by film companies in Germany and many other countries.

TOUR GUIDES

We're looking for Tour Guides for the summer season. You must speak English as your first language and have excellent communication skills.

THE JOB

You will lead tours for English-speaking visitors in groups of around twenty. Each tour normally lasts $1\frac{1}{2} - 2$ hours.

TRAINING AND PAYMENT

In order to learn about the history of the Studio, all guides must participate in a one-day course before employment commences. The pay is 8 Euros per hour and includes one meal a day.

ACCOMMODATION

We can find local families for you to stay with. Please ask for further details when applying.

APPLICATIONS

Send a letter of application in English by 31st August.



OCR is committed to seeking permission to reproduce all third-party content that it uses in its assessment materials. OCR has attempted to identify and contact all copyright holders whose work is used in this paper. To avoid the issue of disclosure of answer-related information to candidates, all copyright acknowledgements are reproduced in the OCR Copyright Acknowledgements Booklet. This is produced for each series of examinations and is freely available to download from our public website (www.ocr.org.uk) after the live examination series.

4

If OCR has unwittingly failed to correctly acknowledge or clear any third-party content in this assessment material, OCR will be happy to correct its mistake at the earliest possible opportunity.


For queries or further information please contact the Copyright Team, First Floor, 9 Hills Road, Cambridge CB2 1GE.



AS GCE GERMAN

F711 Speaking

ROLE-PLAY D



• This Candidate's Sheet is to be handed to the candidate 20 minutes in advance.

INFORMATION FOR CANDIDATES

- You should use the time available to study the instructions overleaf. You may make notes on this sheet, which you should take into the examination room with you.
 - When the test begins you will be asked:
 - (i) to carry out the task described overleaf
 - (ii) to discuss with the examiner the subtopic which you have prepared. The topic must refer to Germany or a German-speaking country.

[30 marks]

You may not use a dictionary.

- A. Role-play (5–6 minutes)
- B. Topic discussion (9–10 minutes) [30 marks]
- Candidates may bring into the examination a maximum of one side of A4 notes for the Topic discussion.

ROLE-PLAY D – CANDIDATE'S SHEET

Note to the candidate: You should begin by asking the two questions. The task can then be completed in the order you prefer. You should base your replies on the English text, but sometimes you will need to use your imagination and initiative to react to the examiner's questions and comments.

Die Situation

Ein deutscher Lehrer/eine deutsche Lehrerin besucht zur Zeit Ihre Schule mit einer Schulgruppe.

Sie haben eine Broschüre über Wrekin Hill Farm.

Die Aufgabe

Der Lehrer/die Lehrerin (der Prüfer/die Prüferin) möchte einen Ausflug für die Gruppe organisieren.

Zuerst müssen Sie folgende Informationen herausfinden:

- 1 wann er/sie den Ausflug machen möchte
- 2 was für einen Ausflug er/sie will

Sie schlagen Wrekin Hill Farm vor. Mit Hilfe der Broschüre erklären Sie:

- warum man diese Farm besuchen sollte
- die Sonderattraktionen
- die Unterhaltungsmöglichkeiten
- die Essmöglichkeiten
- die Öffnungszeiten
- die Preise

- ob Sie auch gern an diesem Besuch teilnehmen möchten
- warum solche Besuche empfehlenswert sind

Wrekin Hill Farm



Wrekin Hill Farm is one of the most popular open farms in Central England.

Attractions

There's something there for all the family: for the children we have an enormous adventure playground and mini-golf and for the adults there are excellent shops and two restaurants.

Animals

Of course you will also find a wide variety of animals: cows, pigs and sheep, and more exotic ones like llamas. Watch us milking the cows and (trying to) organise a sheep or llama race!

Shops

The farm shop sells souvenirs, home-made jams, and the prize-winning local cheese, Shropshire Blue. We also have a pub serving local beers, as well as the restaurants. Our ice-cream shop sells 57 different varieties!

Opening hours and prices

Farm: every day from Easter to October 10.00 – 17.30

Farm shop and restaurants: 9.00 – 19.30

Adults and children: £6.95 - includes access to all activities

Children under 3 go free, cheap group tickets also available

For more information: www.WrekinHillFarm.co.uk



OCR is committed to seeking permission to reproduce all third-party content that it uses in its assessment materials. OCR has attempted to identify and contact all copyright holders whose work is used in this paper. To avoid the issue of disclosure of answer-related information to candidates, all copyright acknowledgements are reproduced in the OCR Copyright Acknowledgements Booklet. This is produced for each series of examinations and is freely available to download from our public website (www.ocr.org.uk) after the live examination series.

4

If OCR has unwittingly failed to correctly acknowledge or clear any third-party content in this assessment material, OCR will be happy to correct its mistake at the earliest possible opportunity.

For queries or further information please contact the Copyright Team, First Floor, 9 Hills Road, Cambridge CB2 1GE.